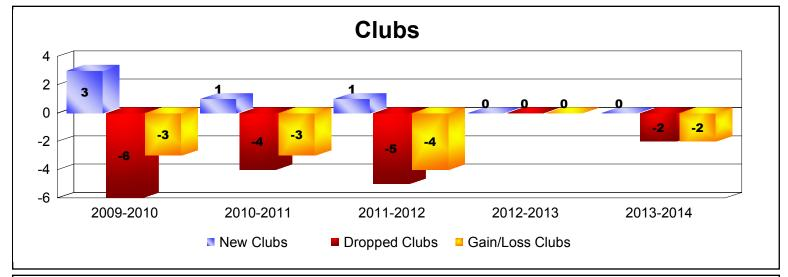
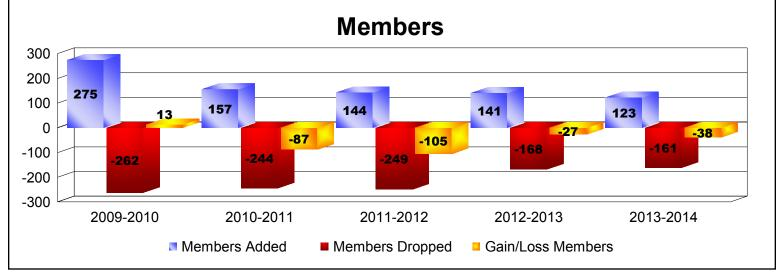
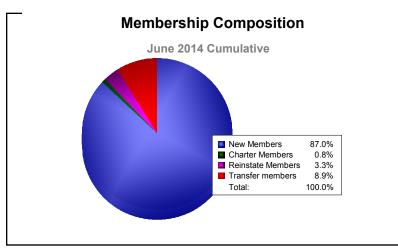
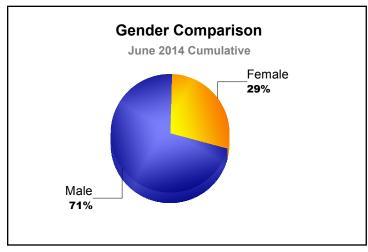
District 26 M5 As of June 2014 Cumulative

Year	New Clubs	Dropped Clubs	Gain/ Loss Clubs	New Members	Charter Members	Reinstate Members	Transfer Members	Total Member Added	Total Members Dropped	Gain/ Loss Members
2009-2010	3	-6	-3	177	70	8	20	275	-262	13
2010-2011	1	-4	-3	113	23	4	17	157	-244	-87
2011-2012	1	-5	-4	100	27	9	8	144	-249	-105
2012-2013	0	0	0	117	1	8	15	141	-168	-27
2013-2014	0	-2	-2	107	1	4	11	123	-161	-38
Average	1	-3	-2	123	24	7	14	168	-217	-49









MBR0065 Page 1 of 1 9/2/2014 12:31:15PM